Data

School Dental Sealant Programs March 11, 2022



Oregon Sealant Programs

- 2006: Only 3 out of 36 counties had school sealant programs (Multnomah, Jackson, Curry counties)
 - Elementary schools only; \geq 50% FRL
 - 26% of eligible schools served
- 2019-20: All 36 counties have school sealant programs
 - Elementary and middle schools; <u>></u> 40% FRL
 - 97% of eligible schools served
- 2021-22: All schools transitioned to local programs



Oregon School Sealant Programs

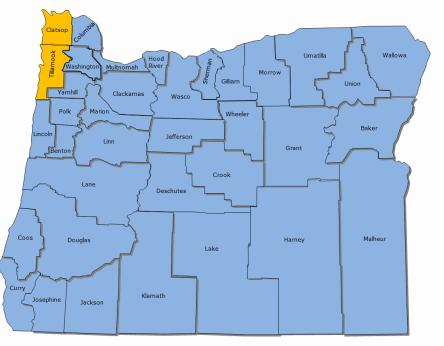
- Prior to 2006...
- 3 of Oregon's 36 counties had school sealant programs

Clatson Wallowa Umatilla Rive mah L Washingt Morrow Gilliam Union Yamhil Clackamas Wasco Wheeler Bake Jefferson Linn Grant Crook Lane Deschutes Coos Malheur Douglas Harney Lake Klamath Josephine Jackson OHA Local Both

Notice how the responsibility for the school sealant programs has shifted from the OHA to the local programs.

Oregon 2020-21

- Elementary Schools
 - 7 served by OHA
 - 458 served locally
- Middle Schools
 - 5 served by OHA
 - 159 served locally
- Both Elementary & Middle Schools
 - 3 served by OHA
 - 98 served by local programs







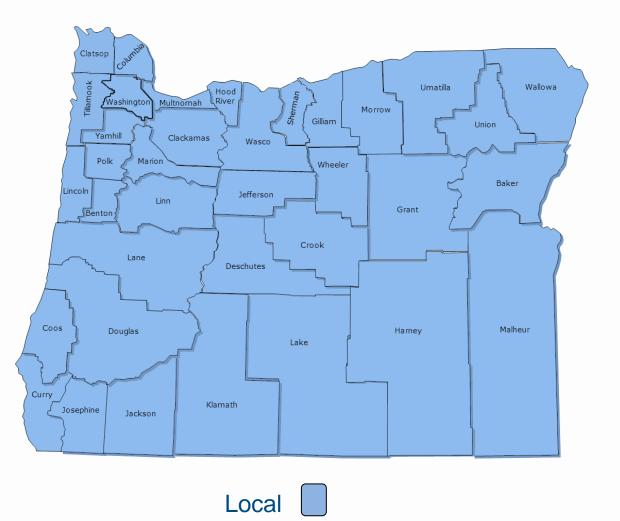
Oregon 2020-21: Other Services

Other Services	Number of Schools
Received services in affiliated sites	209
OH Kits	239
Fluoride Varnish	61
SDF	57
OH education	47



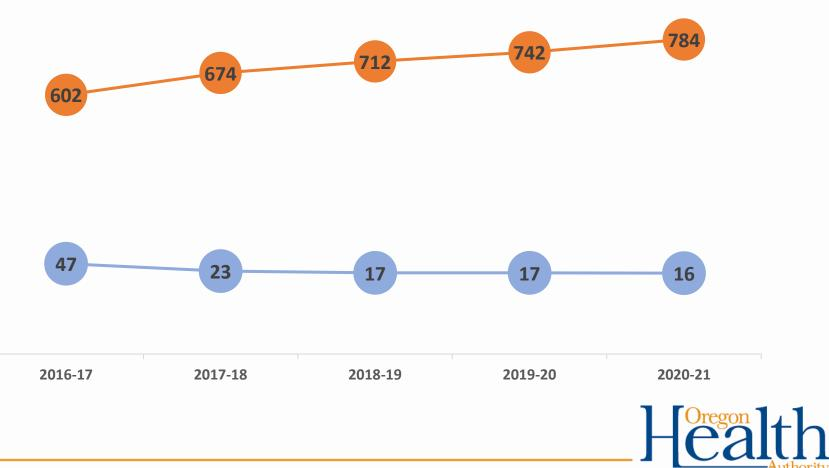
Oregon 2021-22

All counties and schools have transitioned to local programs.





Oregon Schools Local and OHA Served* 2016 - 2021

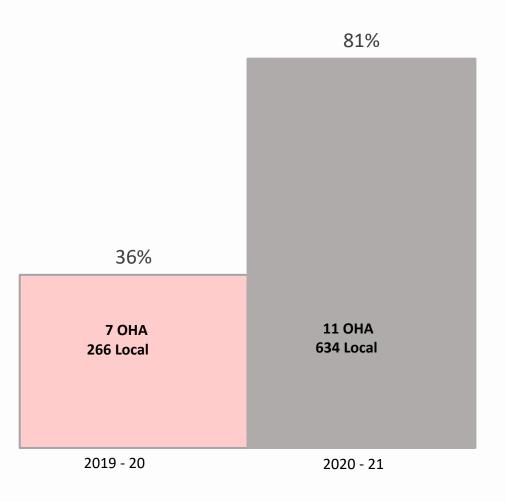


Served vs. not served

	Normally	During COVID
Served	 If DSP worked with the school and had a date for services; Even if no consent forms were returned; Even if data was merged with another school; and Even if students were screened but sealants were declined. 	 Still counted as "served" if: COVID SDSP not operating COVID school declined COVID district declined COVID SY too short Not enough permission forms
Not Served	 If schools: refused services, were unresponsive, or did not set a date for services. 	 School closed Non-COVID school declined Did not contact school

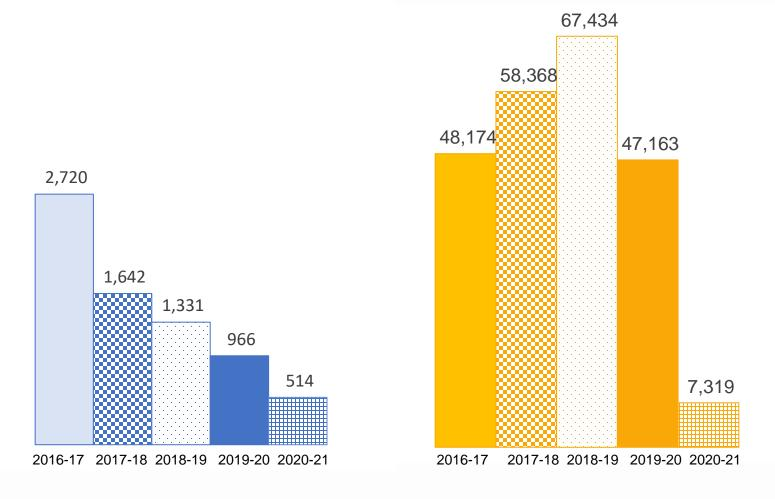


81% of schools disrupted by COVID-19 2020-21*



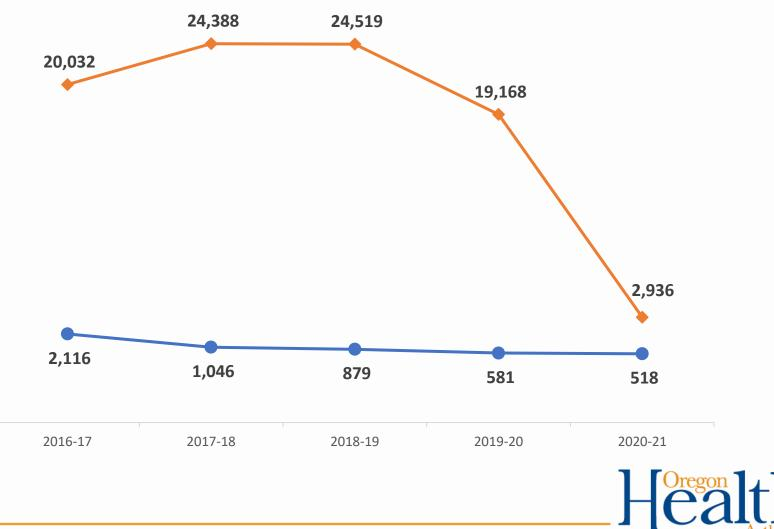


Children screened for dental sealants Oregon Schools Local and OHA Served*

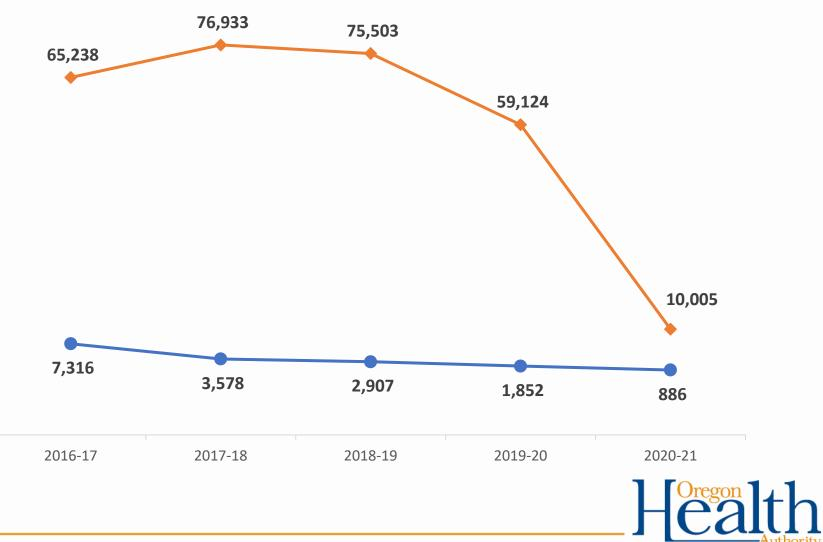




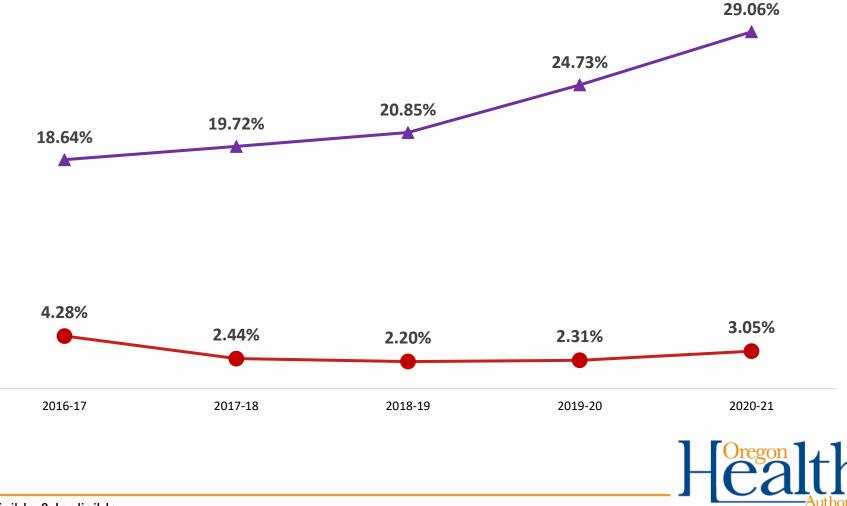
Children who received one or more dental sealants Oregon Schools Local and OHA Served*



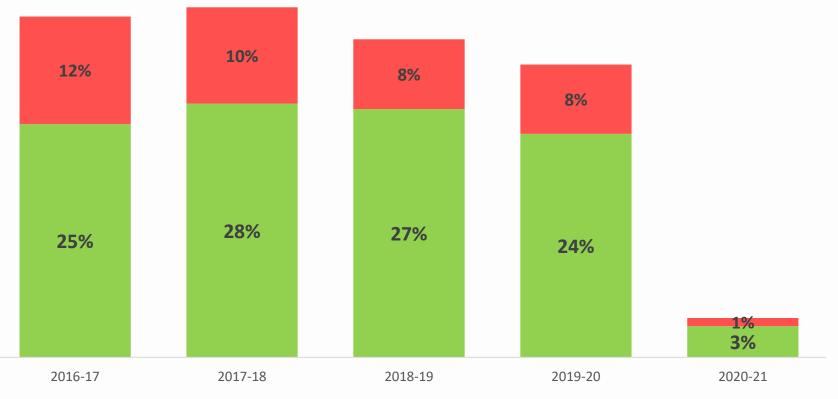
Dental sealants placed Oregon Schools Local and OHA Served*



Early Care and Urgent Care Referrals Oregon Schools Served*



Dental Sealant parental permission forms, schools served*



Percentage of children who returned a NO parental permission form for dental sealants

Percentage of children who returned a YES parental permission form for dental sealants



Questions/Comments?

